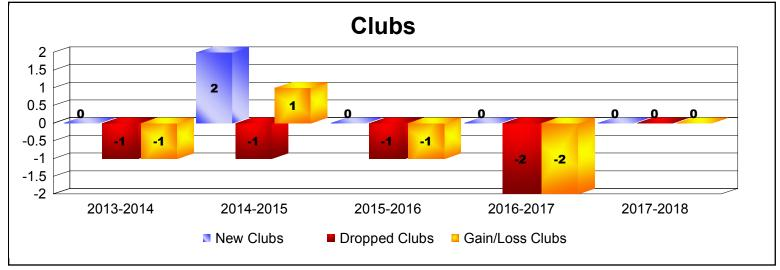
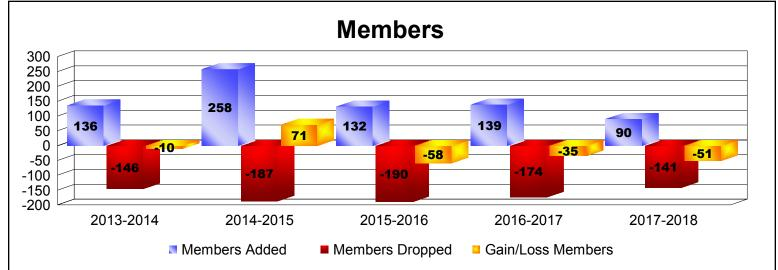
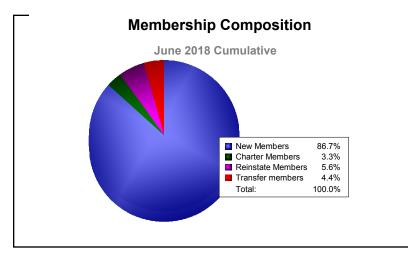
District 8 S

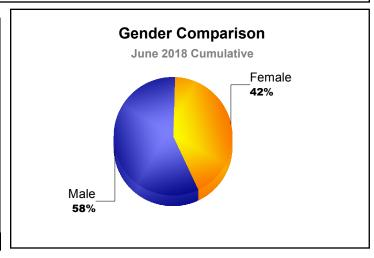
As of June 2018 Cumulative

Year	New Clubs	Dropped Clubs	Gain/ Loss Clubs	New Members	Charter Members	Reinstate Members	Transfer Members	Total Member Added	Total Members Dropped	Gain/ Loss Members
2013-2014	0	-1	-1	114	5	4	13	136	-146	-10
2014-2015	2	-1	1	133	100	3	22	258	-187	71
2015-2016	0	-1	-1	117	0	4	11	132	-190	-58
2016-2017	0	-2	-2	128	2	4	5	139	-174	-35
2017-2018	0	0	0	78	3	5	4	90	-141	-51
Average	0	-1	-1	114	22	4	11	151	-168	-17









MBR0065 Page 1 of 1 8/27/2018 9:26:56AM